# **Solving OFDM System Threats**

## Sheetal S.Gorde<sup>1</sup>, Prof. Nagesh Vaidya<sup>2</sup>, Dr.Ulhas B.Shinde<sup>3</sup>

Student, Department of Electronics and Telecommunication, CSMSS Chhatrapati College of Engineering, Aurangabad, India<sup>1</sup>

Assistant professor, Department of Electronics and Telecommunication, CSMSS Chhatrapati College of Engineering, Aurangabad, India<sup>2</sup>

Principal, Department of Electronics and Telecommunication, CSMSS Chhatrapati College of Engineering, Aurangabad, India<sup>3</sup>

Submitted: 05-01-2022 Revised: 15-01-2022 Accepted: 18-01-2022

ABSTRACT: - Mobile communication is one of the quickest developing highlights in communication system. In cutting edge Mobile communication orthogonal Frequency division multiplexing (OFDM) is one of the most generally utilized radio access conspire in light of it low image rate and fondness to various transmission data transfer capacity plans. This system we are at present utilizing as radio access strategy in most recent cell communication system like long term evaluation (LTE)in the 3 GPP (third Partnership Generation Project) Mobile communication. By and by, peak to-average power proportion of OFDM signal is a huge downside as it confines the productivity of the transmitter. high peak to-average power ratio (PAPR) is the significant disadvantage in the OFDM systems it causes a nonlinear contortion in sent OFDM signal when it goes through a nonlinear speaker.

In this paper we are examining about issue in OFDM system for example Peak to Average Power Ratio additionally called as PAPR and Bit Error Rate Called (BER). It influences the exhibition and proficiency of force intensifier, Different calculation have been created.

**Keywords:** -,Peak to Average Power Ratio(PAPR),. Partial Transmit Sequence(PTS), Bit Error Rate(BIR), Orthogonal Frequency Division Multiplexing(OFDM)I INTRODUCTION (HEADING 1)

#### **IINTRODUCTION**

development With the nonstop computerized communication as of late, the requirement for information high velocity transmission is expanded. Also, future remote frameworks are relied upon to help a wide scope of administrations which incorporates video, information voice. Orthogonal Frequency Multiplexing (OFDM) is a one of the promising possibility for accomplishing high information rates in versatile climate on account of its multicarrier balance

method [1]. As a result of high limit of transmission, and multi transporter tweak procedure it is picked as advanced sound telecom (DAB), earthly computerized video broadcasting TV (DVB-T), lopsided computerized Subscriber Lines (ADSL), super wideband framework. The IEEE 802.11a norm for remote neighborhood (WLAN) and IEEE 802.16 standard is additionally founded on OFDM.

The fundamental guideline of OFDM is to parted a high rate information stream into various lower rate information streams that are sent all the while over various sub transporters. OFDM conveys rapid messages simultaneously on Orthogonal transporter frequencies. This outcomes significantly more proficient utilization of data transmission just as strong communications during commotion and different impedances [2]. OFDM is mix of adjustment and multiplexing. It changes signals from recurrence space to time area. The time space OFDM signal is established by the amount of mind boggling dramatic capacities, whose amplitudes and stages are dictated by the information images sent over the various transporters. OFDM is a multicarrier framework which utilizes Discrete

Fourier Transform (DFT) or Fast Fourier Transform (FFT). The fundamental guideline behind OFDM method is that high rate information stream is parting into various lower rate information stream and send them all the while over numerous number of transporters. In OFDM the cyclic prefix is utilized for lower multi-way contortion. [1]

#### II OFDM SYSTEM

With the quick development of computerized communication lately, the requirement for high velocity information transmission is expanded. Additionally, future remote frameworks are relied upon to help a wide scope of administrations which incorporates video, information and voice. Orthogonal Frequency Division Multiplexing (OFDM) is a promising



contender for accomplishing high information rates in portable climate as a result of its multicarrier balance method [1]. Because of its high limit transmission, and multi transporter balance procedure it was picked for advanced sound telecom (DAB), earthbound computerized video broadcasting TV (DVB-T), topsy-turvy advanced Subscriber Lines (ADSL), super wideband framework. The IEEE 802.11a norm for remote neighborhood (WLAN) and IEEE 802.16 standard is likewise founded on OFDM [2]. The fundamental guideline of OFDM is to parted a high rate information stream into different lower rate information streams that are sent all the while over various sub transporters. OFDM conveys different rapid messages simultaneously on Orthogonal transporter frequencies. This outcomes substantially more productive utilization of data transmission just as vigorous interchanges during commotion and different obstructions. With OFDM, it is feasible to have covering sub diverts in the recurrence area, consequently expanding the transmission rate. To stay away from an enormous number of modulators and channels at the transmitter and corresponding channels and demodulators at the collector, it is attractive to have the option to utilize current advanced sign handling procedures, for example, Fast Fourier change (FFT). Later over forty years of innovative work did in better places, OFDM is currently being broadly executed in fast computerized interchanges. In a communication framework. fundamental information are regulated onto a solitary transporter recurrence. The accessible transfer speed is then completely involved by every image. This sort of framework can prompt between image obstruction (ISI) if there should arise an occurrence of recurrence particular channel. The fundamental thought of OFDM is to partition the accessible range into a few orthogonal sub channels so each narrowband sub channels encounters practically level blurring. The significant benefits of OFDM are its capacity to change over a recurrence particular blurring channel into a few almost level blurring channels and high ghastly effectiveness. [4].

### III.PROBLEM IN OFDM

A.Problems in OFDM

OFDM faces a few difficulties. The key provokes are ISI due to multipath-use monitor stretch, huge top to average proportion because of nonlinearity's of intensifier; stage commotion issues of oscillator, need recurrence offset rectification in the recipient. One of the serious issues is high Peak-to-Average Power Ratio (PAPR) of sent OFDM signals. Hence, the OFDM beneficiary's identification proficiency is extremely touchy to the nonlinear gadgets utilized in its sign handling circle, like

Digital-to-Analog Converter (DAC) and High Power Amplifier (HPA), which may seriously impede framework execution due to initiated phantom regrowth and discovery effectiveness debasement. For instance, most radio frameworks utilize the HPA in the transmitter to get adequate sends power and the HPA is generally worked at or close to the immersion area to accomplish the greatest result power proficiency and consequently the memory-less nonlinear twisting because of high PAPR of the information transmissions will be brought into the correspondence channels. Assuming the HPA isn't worked in direct district with enormous power ease off, it is difficult to keep the out-of-band power underneath as far as possible. The present circumstance prompts exceptionally wasteful intensification and costly transmitters. That is the reason it is significant and important to explore on the qualities of the PAPR remembering its circulation and decrease for OFDM frameworks, to use the specialized elements of the OFDM.As one of attributes of the PAPR, the dispersion of PAPR, which bears stochastic qualities in OFDM frameworks, regularly can be communicated as far Complementary Cumulative Distribution Function (CCDF). As of late, a few specialists have written assurance of the PAPR appropriation dependent on various hypothetical and speculations.

B. Peak to average power decrease procedures

Peak to-Average Power Ratio can be characterized as the proportion of Peak to average power worth of the framework. PAPR gets expanded because of the event of tremendous measure of subtransporters that are adjusted freely in OFDM framework and of the signs which goes through cognizant expansion bringing about same stage. Because of high PAPR it prompts the accompanying bad marks which remember intricacy of converters and decrease for productivity of amplifiers.[1] C. Clipping

The easiest and most generally utilized procedure of PAPR decrease is to essentially cut the pieces of the signs that are outside the permitted district. For instance, utilizing HPA with immersion level beneath the sign range will consequently make the sign be cut. For abundancy cutting,

 $B(x) = \{ x, |x| \le A \text{ Ae } i\emptyset(x), |x| > A \}$ 

Wherever, B(x) = Amplitude rate subsequent to clipping.

x = Preliminary indicator rate.

A = Boundary rest by the consumer in order to clip

A is present clipping level and it is a positive real number. Generally, clipping is performed at the transmitter. However, the receiver needs to estimate the clipping that has occurred and to compensate the received OFDM symbol accordingly.

## D. Selected Mapping (SLM):

In a run of the mill OFDM framework with PTS way to deal with lessen the PAPR, the information block in X is divided into M disjoint sub squares, which are addressed by the vectors

$$\{X (m), m = 0, 1, ..., M-1\}$$

In this manner, we can get

$$X = \sum X M-1 \text{ (m) m=0}$$
  
Where,  $X \text{ (m)} = [X0 \text{ (m) } X1 \text{ (m) } ... \text{ XN-1 (m) }] \text{ with}$ 

$$Xk(m) = Xk \text{ or } 0 \ (0 \le m \le M-1)$$

As a rule, for PTS conspire, the known subblock dividing strategies can be characterized into three classifications neighboring segment, interleaved segment and pseudo-irregular segment. Then, at that point, the sub squares X (m) are changed into M time domain fractional communicate arrangements finally, complete substance and hierarchical altering prior to designing. If it's not too much trouble, observe the accompanying things when editing spelling and punctuation.

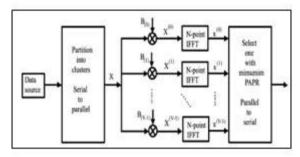


Fig. 3: Block diagram of PTS technique

## E. Partial Transmit Sequence (PTS)

These partial sequences are independently rotated by phase factors  $b = \{bm = e \mid \theta m, m=0,1,...,M-1\}$ 

The objective is to optimally combine the M sub blocks to obtain the time domain OFDM signals with the lowest PAPR

 $\tilde{x} = \sum bm \ M-1 \ m=0 \ x \ (m)$ 

## E. Partial Transmit Sequence (PTS)

High computational intricacy for looking through the ideal stage factors and the overhead of the ideal stage factors as side data should have been communicated to collector for the right unraveling of the sent piece arrangement

As a general rule, PTS needs M IFFT tasks for every information block, and the quantity of the necessary side data bits is  $[M \log 2 \ W]$  where [x] means the littlest number that doesn't surpass x. Also, in SLM, the info information arrangements are increased by every one of the stage successions to produce elective input image groupings. Every one of these elective information groupings is made the IFFT activity, and afterward the one with the least PAPR is chosen for transmission [2]. A square chart of the SLM method is portrayed in Fig. 4.Every information block is increased by V distinctive stage factors, every one of length N

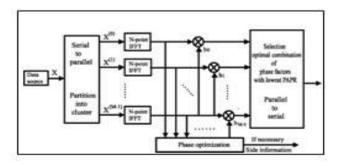


Fig. 3: Block diagram of PTS technique



## IV. RESULTS AND ANALYSIS

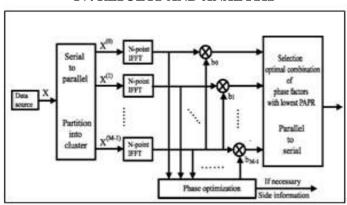


Fig 4: BER performance over range of SNR for 64 bit.

Sr No	No of Sub carrier	PAPR of normal OFDM	PAPR of SLM modified OFDM	PAPR of clipped OFDM	Efficiency of SLM technique in %age	Efficiency of Clipping+Filtering technique in %age
1	32	17.578	12.1982	10,4526	30.6054	40.5358
2	64	22.5058	16.0078	10.8218	28.8727	51.9155
3	128	19.8372	15.7333	10,8918	20.6881	45.0938
4	256	22.3547	17.198	10.7899	23.0674	51.7331
5	512	24.1285	19.5882	10.3349	18.8173	57.1671

Fig 5: Simulation result for different sub carrier

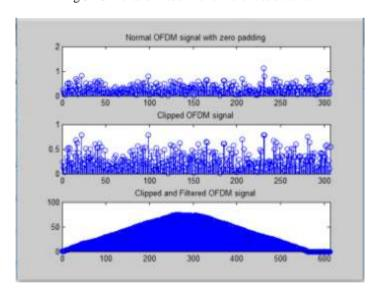


Fig 6: Clipping and filtering of OFDM signal for 256 subcarrier



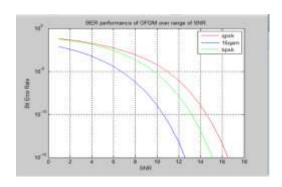


Fig.7:SLM of OFDM signal for 256 subcarrier

#### V CONCLUSION

It Is Conclude That The Amplitude Clipping And Filtering Outcome With Defeat In Information While Selected Mapping (SLM) Doesn't Have An Effect On The Records Include A Note With Your Final Paper Indicating That You Request Color Printing.

#### REFERENCES

- [1] S. H. Han and 1. H. Lee, "An Overview of Peak:- to Average Power Ratio Reduction Techniques for Multicarrier Transmission", IEEE Transaction on Wireless Communication, April 200S.
- [2] Rohini Deshpande , Dr.D.J.Pete ,"Optimized Peak to Average Power Ratio (PAPR) Reduction Technique for OFDM", Third International Conference on Computing, Communication, Control and Automation (ICCUBEA) 2017
- [3] S. Y. L. Goff, B. K. Khoo, C. C. Tsimenid is and B. S. Sharif, "A Novel Selected Mapping Technique for PAPR Reduction in OFDM Systems", IEEE Transactions on Communication, Vol. 56, No. 11, November 2008.
- [4] F.S. Alharbi and J.A.Chambers, "Peak-To-Average Power Ratio Mitigation In Quasi-Orthogonal Space Time Block Coded Mimo-Ofdm Systems Using Selective Mapping", Loughborough Antennas & Propagation Conference 2008.
- [5] X. Li, L. 1. Cimini, Jr., "Effect of Clipping and Filtering on the Performance of OFDM", IEEE Commun. Lett., Vol. 2, No.5, May 1998.
- [6] T.Gayathri, K.Bavithra, "Peak To Average Power Ratio Reduction Of OFDM System", ICICES - S.A.Engineering College, Chennai, Tamil Nadu, India, 2014
- [7] Design and Implementation of Orthogonal Based Haar Wavelet Division Multiplexing For

- 3GPP Networks", 2nd international conference on computer communication and informatics, jan10-12,2012.voI.2.PP:467-471.
- [8] Guangyuan LI, Shouyi Yang, Xiaomin Mu and Lin Qi, "A New Method for Peak-to-Average Power Ratio Reduction in MIMO-OFDM System", Proceedings of 2007 International Symposium on Intelligent Signal Processing and Communication Systems Nov.28-Dec.1, Xiamen, China 2007